

## Smart Solutions from GC

for all your luting challenges

## Let's Join Forces!





# How to choose the optimal luting cement?

Today more than ever you are spoilt for choice when planning and delivering indirect restoration. From the moment your patient comes in, you have much to consider before deciding on the treatment plan.

As a dentist you know that no two patients are alike and it is therefore important to follow a holistic approach in treatment planning considering the choice of indirect restoration and type of preparation which is best suited to the patient's clinical situation.

An important part of this process is choosing the right luting cement



The key questions you should ask before making the final choice are: Which is the optimal luting cement to help me

Protect the tooth structure?

Protect the prosthetic restoration?

The selection of the optimal luting cement is the guarantee for a beautiful smile and long-term patient satisfaction



Discover our High 5 solutions for all your luting challenges

With more than 95 years of experience and one of the most comprehensive product portfolios, we at GC believe we are the ideal partner to guide you towards the most appropriate luting solution.

Because after all, efficient luting is a team effort.

Each of the GC luting solution is suited to different clinical situations and offers you their unique features like physical properties, working time, protocol of use and cost...

G-CEM ONE

• G-CEM Capsule

self-adhesive resin cement

Universal

Zinc oxide

cement

resin cement

Adhesive

• G-CEM LinkForce (dual-cure)

• G-CEM Veneer (light-cure)

**HIGH** 

**GC LUTING SOLUTIONS** 

Resin-modified glass ionomer (RMGI) cement

• GC Fuji PLUS

• GC FujiCEM 2

• GC FujiCEM Evolve

Let's Join Forces!

Download the GC Luting Guide







 FREEGENOL TEMPORARY PACK



Conventional glass ionomer (GI)

cement

• GC Fuji I

• GC Fuji TEMP LT

Depending on the clinical situation, the first question you should ask yourself is: Should I CEMENT or BOND?

## When to cement?

Cementation is typically used when your preparations allow mechanical retention.

The following clinical aspects will define your choice for the optimal CEMENTATION procedure:

#### **Retentive Preparation**





Select **GI** & **RMGI** cement that offers the best balance of ease of use, speed and tooth protection.

#### Isolation not possible





Select **GI** or **RMGI** cement as they offer moisture tolerance with excellent chemical adhesion to the tooth.

#### Moderate aesthetics needed





Select GI or RMGI cement when your clinical situation and/or selected substrate (zirconia, metal & porcelain fused to metal) does not require a very high aesthetic cement.

#### Patients with special needs





Select **GI** or **RMGI** cement for high caries risk and geriatric patients.

#### Your options

Conventional glass ionomer (GI) cement | GC's solution: **GC Fuji I**Resin-modified glass ionomer (RMGI) cement | GC's solutions: **GC Fuji PLUS, GC FujiCEM 2** and **GC FujiCEM Evolve.** 

Source: Dr Lucile Dahan, France (1) and Prof Jean-François Lasserre, France (2, 3 and 4)

"Most of the time the margins of the preparation are subginigival and total control of humidity proves to be difficult!"

DR LUCILE DAHAN, FRANCE

## When to bond?

Bonding is typically used when extra adhesion is required or when aesthetics are of the utmost importance.

#### Preparation is not retentive





Select adhesive resin cement or universal self-adhesive cement with tooth primer when the preparation is not retentive.

**Self-adhesive cement alone** (ease of use) can be used for moderate retentive preparations.

#### Isolation possible





Select self-adhesive or adhesive resin cement when a dry working field can be assured.

#### High aesthetic needed





Select **self-adhesive** or **adhesive resin cement** for highly aesthetic outcomes.

#### Extra adhesion needed





Select adhesive resin cement or universal self-adhesive cement with tooth primer or adhesive for bonding veneers and hybrid ceramics (e.g. CERASMART270).

#### Your options

Self-adhesive resin cement | GC's solutions: G-CEM ONE and G-CEM Capsule

Universal self-adhesive resin cement with tooth primer | GC's solution: G-CEM ONE with G-CEM ONE Adhesive Enhancing Primer or G-CEM ONE with G-Premio BOND

Adhesive resin cement | GC's solutions: G-CEM LinkForce (dual-cure) and G-CEM Veneer (light-cure)

Source: Prof Jean-François Lasserre, France (1, 2 and 3)

## Discover all of our luting solutions!

With one of the most comprehensive luting portfolios, we at GC can help you maintain your patient's smile.



#### Our solutions for permanent cementation

#### Glass ionomer based cements Composite resin based cements G-CEM ONE™ & GC Fuji™ I G-CEM™ CAPSULE Conventional glass ionomer (GI) cement (Universal) Self adhesive resin cement • Cost-effective solution • Resin-free cement • Efficient self-cure mode • Easy-to-use Page 10 Page 7 GC Fuji PLUS® G-CEM LinkForce™ (dual-cure) — Adhesive resin cement Resin-modified glass ionomer (RMGI) cement • Long-term clinical success • Worry-free cement • High adhesion • High aesthetics Page 8 Page 11 GC FujiCEM™ 2 G-CEM® Veneer (light-cure) GC FujiCEM™ Evolve Adhesive resin cement for restoration Resin-modified glass ionomer (RMGI) cement lower than 2 mm thick • Easy-to-use • Versatile • High bond to zirconia • High aesthetics • Easy placement Page 9 Page 12

Our solutions for temporary cementation



## GC Fuji I

#### Conventional Glass Ionomer cement









Resin-free cement for patients allergic to methacrylate (resin)





Good solution for cementation on implant abutments. Easy removal of excesses considerably reduces the risk of peri-implantitis.

Source: Dr Emmanuel d'Incau, France

## The biocompatible, resin-free luting solution with 25 years of great clinical success.

GC Fuji I, GC's first luting GI cement, is widely used across the world. Discover why GC Fuji I is still a material of choice.

#### Key clinical advantages

- Chemical adhesion to tooth structure, ensuring an excellent marginal seal
- Moisture-tolerant solution when a dry field cannot be assured
- Quick and easy without the need for etching and bonding steps of the tooth
- Resin-free cement for patients allergic to methacrylate (resin)
- Virtually no post-operative sensitivity: a pulp friendly solution

#### **Practical advantages**

- Cost efficient and easy-to-use solution for metal-based-restorations
- Economic consideration: € € € € €

#### Shade range

- Powder/Liquid: Light yellow
- Capsules: Light yellow

#### Clinical applications

	Metal / PFM	Zirconia / Alumina
Inlays / onlays	•	N.A.
Crowns / bridges	•	•
Posts/ inlay cores	•	-

"GC Fuji I is perfectly indicated for the permanent cementation of fixed elements on implant abutments. The removal of excess is simple and easy to control, thereby reducing the risk of peri-implantitis."

DR EMMANUEL D'INCAU, FRANCE

## GC Fuji PLUS

#### Resin-Modified Glass Ionomer cement





Long-term clinical success



Perfect balance between protection of the tooth and adhesion



Easy removal of excess



Predictable and worry-free solution

Source: Dr Emmanuel d'Incau. France

#### Efficient and proven over 20 years - a predictable, worry-free solution.

GC Fuji PLUS is one of the most well-known products and it is considered a benchmark material in its class, offering the tooth protection of a glass ionomer cement balanced with the strength and aesthetics of a resin cement.

#### Key clinical advantages

- Chemical adhesion to tooth structure, ensuring an excellent marginal seal
- Moisture-tolerant solution when a dry field cannot be assured
- Quick and easy: no need for etching and bonding of the tooth
- Rubbery consistency for easy removal of excess
- Virtually **no post-operative sensitivity:** a pulp friendly solution

#### Practical advantages

- Proven and predictable performance for most routine cases
- Available in different shades
- Also available in extended working time (EWT) version for long-span bridges
- Economic consideration: €€€€€

#### Shade range

- Powder/Liquid:
   A3, Yellow, Translucent
- Capsules: A3, Yellow

#### Clinical applications

	Metal / PFM	Feldspathic / leucite ceramics* (e.g. GC Initial LRF)		Zirconia / Alumina	Composite / Fibre- reinforced resin
Inlays / onlays	•	(inlays)	•	N.A.	•
Crowns / bridges	•	-	•	•	•
Posts/ inlay cores	•	N.A.	N.A.	•	•

"Our office has been using GC Fuji Plus for almost 2 decades. I don't remember any failure yet and we have cemented more than 5000 crowns & bridges!"

DR HAN HEESEN, NETHERLANDS

<sup>\*</sup> Feldspathic & leucite-reinforced ceramics

## GC FujiCEM 2 / GC FujiCEM Evolve

#### Resin-Modified Glass Ionomer cement





Handmix

Automix





Easy dispending

Easy removal of excess of GC FuiiCEM Evolve

Source: Dr J. Tapia Guadix

#### Simplicity is innovation!

The resin-modified glass ionomer cement in paste-paste delivery form. This easy-to-use and versatile luting cement is your perfect partner for most of your routine cementation.

#### Key clinical advantages

- Chemical adhesion to tooth structure, ensuring an excellent marginal seal
- Moisture-tolerant: a "must-have" when moisture control cannot be guaranteed
- Quick and easy: no need for etching and bonding of the tooth
- Rubbery consistency for easy removal of excess, with tack-cure option for GC FujiCEM Evolve
- Virtually **no post-operative sensitivity:** a pulp friendly solution
- Strong bonding to restorative, mainly Zirconia for GC FujiCEM Evolve

#### **Practical advantages**

- Choose from handmix or automix: the choice is yours!
- Economic consideration: €€€€€

#### Shade range

- GC FujiCEM 2: Light yellow
- GC FujiCEM Evolve: Universal

#### Clinical applications

	Metal / PFM		<b>Lithium Disilicate</b> (e.g. GC Initial LiSi Press & LiSi Block)	Zirconia / Alumina	Composite / Fibre- reinforced resin
nlays / onlays	•	(inlays)	•	N.A.	•
Crowns / bridges	•	-	•	•	•
Posts/ inlay cores	•	N.A.	N.A.	•	•

"GC FujiCEM Evolve is a very user-friendly luting agent, combining ease of use, moisture tolerance and versatility. It is ideal to cement both zirconia and metal-ceramic restorations, particularly in the presence of iuxta- and sub-gingival margins. Furthermore, cement excess removal is extremely easy and safe and field isolation is not mandatory. A smart material to make cementation procedures easier and quicker."

PROF ROBERTO SORRENTINO, ITALY

<sup>\*</sup> Feldspathic & leucite-reinforced ceramics

## **G-CEM ONE**

#### Universal self-adhesive resin cement







Flexible: Optional fully-adhesive protocol provides optimal bond strength in retentive and non-retentive indications.

Source: Dr Kazunori Otani, Japan





Easy excess removal with the option of tack curing

Long-lasting aesthetic results

## Looking for a solution to simplify your daily luting procedures, and even more?

Choose G-CEM ONE, a dual cure universal self-adhesive resin cement with high adhesive bond strength for daily procedures, which can also be used in challenging and non-retentive situations when applying the optional tooth primer or adhesive.

#### Key clinical advantages

- Reliable: efficient chemical polymerization even under opaque or thick restorations
- Flexible: increased tooth adhesion thanks to the Touch Cure technology of the Adhesive Enhancing Primer (AEP) or the use of the universal bonding agent G-Premio BOND
- Aesthetic: excellent wear resistance for long lasting invisible margins

#### **Practical advantages**

## • Universal: reliable performance for any type of restoration, including non retentive ones (when using the Adhesive Enhancing Primer or G-Premio BOND)

- Technique insensitive: moisture tolerance, ideal viscosity, easy excess removal
- Simple: standardized protocol with very easy handling
- Economic consideration:  $\in$   $\in$   $\in$   $\in$

#### Clinical applications

	Metal / PFM	Feldspathic / leucite ceramics* (e.g. GC Initial LRF)	(e.g. GC Initial LiSi	Zirconia / Alumina	Fibre-reinforced	<b>Hybrid ceramics</b> (e.g. CERASMART270)
Inlays / onlays	•	•	•	•	•	•
Crowns / bridges	•	•	•	•	•	•
Veneers	N.A.	•	•	•	•	•
Posts/ inlay-cores	•	N.A.	N.A.	•	•	N.A.

Shade range

White Opaque

• A2, Translucent, AO3,

"Excesses of G-CEM ONE are super easy to remove and the system is easy to use. We also like the flexibility to decide whether you need the primer or not and the assurance that everything sets well even in the self-cure mode. It's a great product!"

DR MELIKE AND DR DAVID BERGFORT, GERMANY

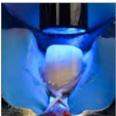
<sup>\*</sup> Feldspathic & leucite-reinforced ceramics

## G-CEM LinkForce

#### Dual-cure adhesive resin cement








Easy application of G-Premio Light-curing of the thin bonding BOND with or without prior etching  $(3\mu m)$  for optimal adhesion





One universal primer for stable Easy seating and perfect adaptation adhesion to all substrates thanks to a very low film thickness

Source: Dr Antonio Saiz-Pardo, Spain

#### Strength and aesthetics in one system for all indications, all substrates.

G-CEM LinkForce is the universal adhesive resin cement that is ideal to use whenever additional retention is needed and a must-have for all CAD/CAM ceramic and hybrid ceramic blocks such as CERASMART270.

#### Key clinical advantages

- Secure adhesion in all situations with only one system, three base elements:
- G-Premio BOND bonds to ALL Preparations with no compromises
- G-Multi Primer ensures a stable adhesion to ALL Restorations
- G-CEM LinkForce provides a strong link in ALL Indications
- Optimal light-curing feature for veneer indications
- Efficient self-cure mode, useful for luting more opaque or thick restorations

#### Practical advantages

- Optional use of G-Premio BOND Dual-Cure Activator for post luting
- The universal, aesthetic and powerful solution to all your adhesive cementation challenges
- Choice of four aesthetic shades and their corresponding try-in pastes
- Economic consideration: € € € €

#### Clinical applications

	Metal / PFM	Feldspathic / leucite ceramics* (e.g. GC Initial LRF)	(e.g. GC Initial LiSi	Zirconia / Alumina	Composite / Fibre-reinforced resin	Hybrid ceramics (e.g. CERASMART270)
Inlays / onlays	•	•	•	•	•	•
Crowns / bridges	•	•	•	•	•	•
Veneers	N.A.	•	•	•	•	•
Posts/ inlay-cores	•	N.A.	N.A.	•	•	N.A.

"I use G-CEM LinkForce as a first choice in all clinical indications. Day after day it still surprises me."

DR CASTI, ITALY

#### Shade range

A2, Translucent,
 Bleach, Opaque

11

<sup>\*</sup> Feldspathic & leucite-reinforced ceramics

### G-CEM Veneer

#### Light-cure adhesive resin cement





Easy dispensing



Thixotropic consistency easy removal of excess





Light-curing composite: high aesthetics over time

#### A versatile resin cement for easy luting of restorations with 2mm thick.

G-CEM Veneer: a light-cure resin cement for high aesthetic demand with easy placement featuring Full-coverage Silane Coating (FSC) technology.

#### Key clinical advantages

- Thixotropic consistency for easy placement of veneers and easy excess removal.
- Superior performance thanks to high filler rate of 69% (w/w): high wear resistance, high bond and flexural strength for long-term aesthetics.
- The alternative to heated composites with less risk of failures for thin indirect restorations.

#### Practical advantages

#### Shade range

- Easy to use and universal system with G-Premio BOND and G-Multi PRIMER.
- 4 aesthetic shades matching all cases, with G-CEM Try-in pastes.
- Ergonomic syringe.
- Economic consideration: € € € € €

#### • A2. Translucent, Bleach.

Opaque

#### Clinical applications

#### Glass-ceramics\*

(e.g. GC Initial LRF, GC Initial LiSi Press & LiSi Block)

Hybrid ceramics (e.g. CERASMART270)

Composite (e.g. GRADIA PLUS)

Veneers

Inlays / onlays

• (< 2.0 mm thickness)

• (< 2.0 mm thickness)

(< 2.0 mm thickness)</li>

"To me, G-CEM Veneer kit seems to be particularly suited for the modern luting challenges linked to minimally invasive ceramic restorations. It demonstrates a good flowability, while keeping a high viscosity in order to maintain good marginal sealing ability before polymerisation."

PROF JEAN-FRANCOIS LASSERRE, FRANCE

<sup>\*</sup> Feldspathic, leucite-reinforced ceramics and lithium disilicate

## GC's temporary cements...

#### FREEGENOL TEMPORARY PACK

Zinc oxide cement



#### **Key features**

- All-purpose temporary solution
- Adjustable consistency and setting times
- Easy removal of excess
- Eugenol free, avoid interaction with resin cements

#### GC Fuji TEMP LT

Conventional glass ionomer cement in Paste-pak cartridge



#### **Key features**

- Assured retention and easy removal
- Easy seating thanks to low film thickness (6µm)
- Rubbery consistency for easy removal of excess
- Radiopaque
- Ideal for cementation on implant abutments

## Also discover GC's Primers...

Whether you prefer a specialised or a universal primer, GC has a solution.

Universal solution

G-Multi PRIMER

One universal primer for **ALL** your indirect restorations.



Specialised solutions

**CERAMIC PRIMER II** 

A specialised primer for all **aesthetic indirect restorations**. Compatible with glass-ceramic, hybrid ceramic, zirconia, alumina and composite restorations.



#### METAL PRIMER Z

The hero for all your metal and porcelain fused to metal restorations.



C. Luting na	avigation chart.		Glass Ionomers		Resins			
			Self-cure			Dual Cure		Light-Cure
	nt cement(s) to master	Conventional Resin Modified		Self-adhesive	Self-adhesive Universal Adhes			
our luting challenges!		GC Fuji I	GC Fuji PLUS	GC FujiCEM Evolve FujiCEM 2	G-CEM ONE G-CEM Capsule	G-CEM ONE + AEP or G-Premio BOND	G-CEM Link Force	G-CEM Veneer
	Metal							
	Zirconia	•						
Crowns	Lithium disilicate (e.g. GC Initial LiSi Press & LiSi Block)		•	•	•			
& bridges	Composite (e.g. GC GRADIA PLUS)					•	•	_
	Feldspathic & Leucite reinforced ceramics (e.g. Initial LRF)	-						
	Hybrid ceramics (e.g. CERASMART270)		_	_	_			
	Metal	•	•		•	•	•	
	Zirconia							_
Inlays	Lithium disilicate (e.g. GC Initial LiSi Press & LiSi Block)			•				
& onlays	Composite (e.g. GC GRADIA PLUS)	_						
	Feldspathic & Leucite reinforced ceramics (e.g. Initial LRF)		inlays	inlays				●*1
	Hybrid ceramics (e.g. CERASMART270)		_	_	_			
	Lithium Disilicate (e.g. GC Initial LiSi Press & LiSi Block)							
V	Composite							<b>•</b> *1
Veneers	Feldspathic & Leucite reinforced ceramics (e.g. Initial LRF)	_	_	_	_	•	•	
	Hybrid Ceramics (e.g. CERASMART270)							
	Metal	•						
Posts	Zirconia		•	•	•	•	•	_
& inlay cores	Fibre reinforced	-						

#### Discover more features about GC luting cements

	Conventional glass ionomer		Resin-modified glass ionomer				Self-adhesive resin		Adhesive resin	
	GC Fuji I	GC Fuji I	GC Fuji PLUS	GC Fuji PLUS EWT*2	GC Fuji PLUS	GC FujiCEM 2 GC FujiCEM Evolve	G-CEM Capsule	G-CEM ONE	G-CEM LinkForce	G-CEM Veneer
	86	-	88	88	-	-	-000		-	<del></del>
Shades	Light yellow	Light yellow	Yellow, Translucent & A3	А3	Yellow & A3	Light yellow	A2, Translucent, AO3 & BO1	A2, Translucent, AO3 & White Opaque	A2, Translucent, Opaque & Bleach	A2, Translucent, Opaque & Bleach
Mixing time	20 sec	10 sec	20 sec	20 sec	10 sec	20 sec **	10 sec	N.A.	N.A.	N.A.
Working time	2 min	2 min 15	2 min 30	3 min 30	2 min	2 min 15	2 min 30	2 min 40 2 min 10 (with AEP)	3 min	N.A.
Final finishing time (commencing time)	4 min 30	4 min 30	4 min 30	5 min 45	4 min 15	4 min 30	4 min	4 min	4 min	N.A.

Notes: \*1 For indirect restorations with thin thickness ( $\leq$  2mm) that enable the use of a purely light-curing technique. \*2: EWT: Extended Working Time: perfect for the cementation of bridges.

<sup>\*\*</sup> if handmix

# Let's Join Forces! Discover our key luting solutions for all your luting challenges

## GC FujiCEM 2, GC FujiCEM Evolve & GC Fuji PLUS

#### Resin-modified glass ionomer cement

Proven to be a benchmark in their class. They also are ideal worry-free solutions for your routine procedures, especially for metal, porcelain fused to metal & zirconia. They are your 'must-haves', especially when moisture control becomes a challenge!





- 1 | Perfect solution for subgingival margins!
- 2 | Easy dispensing
- 3 | Easy removal of excess
- 4 | Full protection for the tooth





Source: Prof Jean-François Lasserre (1), Dr Frédéric Raux (2 and 4) & Dr Emmanuel d'Incau (3), France

#### **G-CEM ONE**

#### Universal self-adhesive resin cement

Simple solution for all luting indications with predictable results. Even non-retentive indications can be covered thanks to the optional tooth primer with Touch Cure technology or universal adhesive G-Premio BOND. The excellent self-curing ability provides perfect results even with thick or opaque restorations.





- 1 | can be used for retentive preparation alone and for non retentive preparations in combination with G-CEM ONE AEP or G-Premio BOND
- 2 Technique insensitive & moisture tolerant
- 3 | Easy handling and excess removal
- 4 | Aesthetic results in time





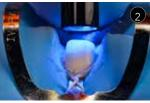
Source: Dr Kazunori Otani, Japan

#### G-CEM LinkForce & G-CEM Veneer

#### Adhesive resin cement

When uncompromised adhesion is needed, this product is THE solution. This universal adhesive resin cement allows you to work in a standardised way and offers a strong bond in all indications.





- 1 | Easy application of G-Premio BOND
- 2 | Light-curing of the thin bonding layer for optimal adhesion
- 3 | Universal Primer for stable adhesion to all substrates
- 4 | Easy seating and perfect adaption





Source: Dr Antonio Saiz-Pardo, Spain

	GC Fuji I	
- 4	000136	Intro Package:
	000134	1x Powder Light Yellow (35 g) & 1x Liquid (20 mL) Refill Powder Light Yellow (35 g)
	000135	Refill Liquid (20 mL) Refill Capsules Light Yellow (x 50)
4000		
	GC Fuji P 001409	Intro Package:
BÓ	000231 000219 001410 001411 000220 000222	Full Set A3 (15 g Powder A3, 7 mL Liquid & 6.5 mL Conditioner) Refill-EWT (extended working time version) Powder A3 (15 g) Refill Powder Yellow (15 g) Refill Powder Translucent (15 g) Refill Powder A3 (15 g) Refill Liquid (7 mL) Refill Capsules Yellow (x50)
-000	000222	Refill Capsules A3 (x50)
	GC FujiCl	EM 2
	900898	Automix Package:
	900897 900902 900903 001573	2x Paste Pak cartridges (13.3 g) & 44x mixing tips Refill 2x Paste Pak cartridge (13.3 g / 7.2 mL) Refill Mixing Tips SL (x20) Refill Mixing Tips SL for Endo (x10) GC Paste Pak Dispenser
	GC FujiCl	EM Evolve
	012948	Single Pack: 1x syringe (9.2 g / 5.0 mL), 15x GC Push and Click Tip Regular
	012949	Triple Pack Handmix: 3x syringe (9.2 g / 5.0 mL), 1x Mixing Pad #22
_	012950	Triple Pack Automix:
	012954 012955	3x syringe (9.2 g / 5.0 mL), 45x GC Push and Click Tip Regular GC Push and Click Tip Regular (x15) GC Push and Click Tip Endo (x15)
	G-CEM	
400.	002588 002584 002585 002586 002587 004414	50 Capsules Assorted 20x A2, 20x Translucent, 5x A03, 5x BO1 Refill Capsules A2 (x50) Refill Capsules AO3 (x50) Refill Capsules Translucent (x50) Refill Capsules BO1 (x50) GC Capsule elongation tips (x50)
	G-CEM O	NE
	013663 013661	System Kit: 1x syringe A2 (4.6 g / 2.7 mL), 1x syringe TR (4.6 g / 2.7 mL) 1x Adhesive Enhancing Primer (4 mL), 1x G-Multi PRIMER (5 mL), accessories Starter Kit A2: 1x syringe (4.6 g), 1x Adhesive Enhancing Primer (2 mL),
	013662	accessories  Starter Kit Translucent: 1x syringe (4.6 g), 1x Adhesive Enhancing Primer
	014543	(2 mL), accessories Universal Starter Kit A2: 1x G-CEM ONE Syr.(4,6q), 8x GC Automix Tips
	014544	Regular, 2x GC Automix Endo tips, 1x G-Premio BOND 5mL Universal Starter Kit Translucent: 1x G-CEM ONE Syr.(4,6g), 8x GC Automix
	014545	Tips Regular, 2x GC Automix Endo tips, 1x G-Premio BOND 5mL Universal System Kit: 1x G-CEM ONE Syr. A2 (4,6g), 1x G-CEM ONE Syr. TR (4,6g), 15x GC Automix Tips Regular, 5x GC Automix endo tips, 1x G-Premio BOND 5mL, 1x G-Multi PRIMER 5mL
	013664 013665 013666 013667 013668 013669 013640	Twin Refill A2, 2x syringes (4.6 g / 2.7 mL) Twin Refill Translucent, 2x syringes (4.6 g / 2.7 mL) Single Refill AO3, 1x syringe (4.6 g / 2.7 mL) Single Refill White Opaque, 1x syringe (4.6 g / 2.7 mL) Value Refill A2, 8x syringe (4.6 g / 2.7 mL) Value Refill Translucent, 8x syringe (4.6 g / 2.7 mL) G-CEM ONE Adhesive Enhancing Primer (4 mL) bottle refill

	G-CEM Li	nkForce
	009540	System Kit:  1x syringe A2 (8.7 g / 5 mL), 1x syringe Translucent (8.7 g / 5 mL),  G-Premio BOND (5 mL), G-Premio BOND DCA (3 mL), G-Multi PRIMER (5 mL), G-CEM Try-in Pastes (A2 & Translucent) (1.2 mL / 1.5 g),  GC Etchant & accessories
	009542	Starter Kit A2:  1x syringe A2 (8.7 g / 5 mL), G-Premio BOND (5 mL),  G-Multi PRIMER (5 mL) & accessories
	009543	Starter Kit Translucent (TR):  1x syringe Translucent (8.7 g / 5 mL), G-Premio BOND (5 mL), G-Multi PRIMER (5 mL) & accessories
	009544 009545 009546 009547 012803 012804 012805 012806 012694 009552 900668 900495	Refill A2 - 1x (8.7 g / 5 mL) Refill Translucent TR - 1x (8.7 g / 5 mL) Refill Opaque - 1x (8.7 g / 5 mL) Refill Bleach - 1x (8.7 g / 5 mL) GC G-CEM Try-In Paste A2 (1.5 g / 1.2 mL) GC G-CEM Try-In Paste Translucent (1.5 g / 1.2 mL) GC G-CEM Try-In Paste Opaque (1.5 g / 1.2 mL) GC G-CEM Try-In Paste Bleach (1.5 g / 1.2 mL) GC-Premio BOND (5 mL) bottle refill G-Premio BOND DCA (3 mL) GC Automix Tip Regular (x10) GC Automix Tip for Endo (x10)
	G-CEM Ve	eneer
<b>—</b>	012384 012385 012385 012386 012387 012803 012804 012805 012806 012694	Kit:  1x syringe A2 (1.7 g / 1 mL), 1x syringe TR (1.7 g / 1 mL),  1x G-CEM Try-in Paste Refill A2 (1.5 g / 2 mL),  1x G-CEM Try-in Paste Refill A2 (1.5 g / 2 mL),  G-Premio BOND (5 mL), G-Multi PRIMER (5 mL), accessories  Refill A2 (1.7 g / 1 mL)  Refill Translucent (1.7 g / 1 mL)  Refill Opaque (1.7 g / 1 mL)  GC G-CEM Try-In Paste A2 (1.5 g / 1.2 mL)  GC G-CEM Try-In Paste Translucent (1.5 g / 1.2 mL)  GC G-CEM Try-In Paste Opaque (1.5 g / 1.2 mL)  GC G-CEM Try-In Paste Depaque (1.5 g / 1.2 mL)  GC G-CEM Try-In Paste Depaque (1.5 g / 1.2 mL)  GC G-CEM Try-In Paste Depaque (1.5 g / 1.2 mL)  GC G-CEM Try-In Paste Depaque (1.5 g / 1.2 mL)  GC G-CEM Try-In Paste Depaque (1.5 g / 1.2 mL)
	Temporar	y Cements
	000087 004253	FREEGENOL TEMPORARY PACK 1-1 Pack tubes (55 g Base, 20 g Accelerator, 2.5 mL Cleaner) GC Fuji TEMP LT 2x (13.3 g / 7.2 mL) Paste Pak cartridges 2x (13.3 g / 7.2 mL)
	Primers	

G-Multi PRIMER (5 mL) Liquid GC CERAMIC PRIMER II (3 mL) Liquid GC CERAMIC PRIMER II Unit dose pack (10 pcs) GC METAL PRIMER Z (5 mL) Liquid

009553 008551

009295

#### GC EUROPE N.V. | Head Office

Researchpark
Haasrode-Leuven 1240
Interleuvenlaan 33
B-3001 Leuven
Tel. +32.16.74.10.00
Fax. +32.16.40.48.32
info.gce@gc.dental
https://www.gc.dental/europe/en

#### GC UNITED KINGDOM Ltd.

Coopers Court Newport Pagnell Buckinghamshire MK16 8JS United Kingdom Tel. +44.1908.218.999 Fax. +44.1908.218.900 info.uk@gc.dental https://www.gc.dental/europe/en-GB